WELCOME to our Book study – Session 2



TRANSFORMING BROCKTON HIGH SCHOOL

HIGH STANDARDS, HIGH EXPECTATIONS, NO EXCUSES



An opportunity to experience the story of Brockton High's transformation, to gain instructional leadership strategies, to discuss the challenges of educational change, and to share your own experiences.





Session 2 Agenda

3:00-3:07	 Brief Recap to Session 1 Using Data Effectively
3:07-3:15	A. Lesson Learned the Hard Way/
	Shifting the Focus
3:15-3:25	B. Your Turn: Your best data
	questions/ advice
	C. Let's Share
3:25-3:30	III. The Power of a School Wide Initiative
	A. Defining the Focus
	B. Your Turn
3:25-3:30	C. Let's Share
3:30-3:40	D. Getting Buy-In Discussion



Session 2 Agenda (cont)

^{3:40-3:50} IV.Key to Success: Adult Learning A. Strategies for "We ALL Do It This Way"	6
3:50-3:57 B. Resistance Grows (Mr. Artist) C. Your Turn	
D. Let's Share	
3:57-4:00 V. Wrap Up/Next Session	
4:00-4:30 OPTIONAL: Time for anyone who wants to stay on for additional questions/discussion	



Recap to Session 1

Why are we doing this?

Goals of the Book Study:

- Share the story of a grassroots school turnaround effort that has continued for over a decade
- Share strategies that can be implemented in your own school or district
- Share with each other there are no right answers!

Our best intentions...

Four webinars scheduled for this book study, each based upon various sections of the book. I'll send out the reading sections and themes prior to each session.

BUT...

You may not have had a chance to complete the suggested reading. Please know that it's still OK to participate!

How this will work

I'll share some ideas, themes, specific strategies, then ask you to reflect, and if you are with a group, discuss. Then we'll share with each other. **INFORMAL!** Let's talk!

How this will work

Michelle will open everyone's microphones:

- Be aware of any background noise
- Please state your name, your school and position
 Then let's talk
 Technology???

What happened? The turnaround:

We went from this:

75% failing MCAS

Culture of low expectations/ students have a right to fail

Not our fault, what are we supposed to do?

Success by chance. Are you lucky enough to get the teacher who teaches writing? Negative image in our city/ failing school/ cesspool

To this:

Nearly all passing

High standards/High Expectations/NO Excuses

We are ALL responsible for success of EVERY student

Success by design. School wide initiative. Literacy for ALL, every class!

National Model School, awards, "jewel of the city"

What happened?The turnaround:We went from this:To this:

THE BOSTON GLOBE . WEDNESDAY, DECEMBER 8, 1999

MCAS1999 The results

Failing scores

Rank/District	Score	
121 FALL RIVER	1996	
122 BROCKTON	1993	
123 LOWELL	1992	
124 CHELSEA	1989	
125 NEW BEDFORD	1988	
126 LYNN	1984	
127 BOSTON	1977	
128 SPRINGFIELD	1964	
129 HOLYOKE	1948	
130 LAWRENCE	1944	

Last month, the Board of Education voted to make 220 the passing score for the MCAS exam. The class of 2003 will be the first students in the state required to earn a 220 in both math and English in order to earn a diploma. A 220 is one point above failing in the 'needs improvement' category. If the MCAS test were a graduation requirement today, the following districts would have the highest number of students who would not be able to graduate. The Globe analysis is based on this year's 8th grade test results because those students will be members of the class of 2003.

English			Math		
District	1999	1998	District	1999	1998
HOLYOKE	40	40	Seven Hills	79	62
SPRINGFIELD	34	29	HOLYOKE	77	83
Seven Hills	33	23	LAWRENCE	76	75
LAWRENCE	32	33	SPRINGFIELD	74	72
CHELSEA	29	26	LYNN	71	69
LYNN	29	27	NEW BEDFORD	68	64
NEW BEDFORD	28	25	BROCKTON	66	58
FITCHBURG	27	24	Sabis International	6	45
WORCESTER	27	23	FALL RIVER	E	1
BOSTON	26	29	LOWELL	€.	
LOWELL	26	30	Renaissance	65	
FALL RIVER	24	24	CHELSEA	64	- .
Greenfield	23	20	FITCHBURG	63	60
BROCKTON	22	21	Palmer	63	56
Webster	22	17	CHICOPEE	60	60
Renaissance	21	34	REVERE	60	63
UAVEBUILI	20	16	TALINTON	60	63
				59	68
	-			59	49
e ai	S1	ľ	ICTS	58	60
• ui				Slobe 11	aff chart

Turnaround at Brockton High The Boston Globe

Emphasis on literacy brings big MCAS improvement

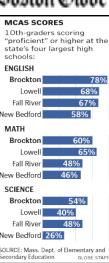


Principal Susan Szachowicz, shown chatting at lunch with Yiriam Lopez, is in many ways the school's biggest cheerleader. (Essdras M Suarez/ Globe Staff)

By James Varnis Globe Staff / October 12, 2009 BROCKTON - Brockton High School has every excuse for failure, serving a city plagued by crime, poverty, housing foreclosures, and homelessness.


Almost two-thirds of the students qualify for free or reduced-price lunches, and 14 percent are learning to speak English. More than two-thirds are African-American or Latino - groups that have lagged behind their peers across the state on standardized tests.

But Brockton High, by far the state's largest public high school with 4,200 students, has found a success in recent years that has eluded many of the state's urban schools: MCAS scores are soaring, earning the school state recognition as a symbol of urban hope.





Boxers in the NEW YORK TIMES



High Expectations NO Excuses!!!



September 28, 2010

ockton Hi	igh					OVer	
16 Accou	ntability Dat	ta - Brockton	n High			High School	
organization Inf	formation		-			9	^{CC} ad
District:	Brockton (004	40000)		School t	vpe:	High School	
School:	Brockton High	,		Grades s	served:	09,10,11,12	
Region:	Commissioner			Title I sta		Non-Title I School (NT)	
				·			
	nformation and Assistance Lev	1 0					<u>About the D</u>
-							
Level 1	Meeting gap narr						
	verall performance	relative to other so	ols in same sch				
All Studiets'	Lowest performing			36			
				lighest performing			
Stude	ent Group		gaps (Cumulative		ormance Index: 1-100) <u>View Detailed 201</u>	<u>6 Data</u>
Stude (Click group t			gaps (Cumulative	Progress and Perfo			<u>6 Data</u>
Stude (Click group t	ent Group to view subgroup	rowing proficiency	gaps (Cumulative	Progress and Perfo	ormance Index: 1-100		<u>6 Data</u>
Stude (Click group t c	ent Group to view subgroup	rowing proficiency	gaps (Cumulative	Progress and Perfo	ormance Index: 1-100 More progress	<u>View Detailed 201</u>	<u>6 Data</u>
Stude (Click group t c <u>All students</u>	ent Group to view subgroup	rowing proficiency	gaps (Cumulative	Progress and Perfo	ormance Index: 1-100 More progress	View Detailed 201 Met Target	<u>6 Data</u>
Stude (Click group t All students High needs Econ. Disadvanta	ent Group to view subgroup data) aged	rowing proficiency	gaps (Cumulative	Progress and Perfo	ormance Index: 1-100 More progress	View Detailed 2019 Met Target Met Target -	<u>6 Data</u>
Stude (Click group t All students High needs Econ. Disadvanta ELL and Former	aged ELL	rowing proficiency	gaps (Cumulative	Progress and Perfo	ormance Index: 1-100 More progress 82 95	View Detailed 201 Met Target Met Target - Met Target	<u>6 Data</u>
Stude (Click group t All students High needs Econ. Disadvanta ELL and Former Students w/disab	aged ELL bilities	rowing proficiency	gaps (Cumulative	Progress and Perfo	More progress	View Detailed 2019 Met Target Met Target -	<u>6 Data</u>
Stude (Click group to All students High needs Econ. Disadvanta ELL and Former Students w/disab Amer. Ind. or Ala	aged ELL bilities	rowing proficiency	gaps (Cumulative	Progress and Perfo	ormance Index: 1-100 More progress 82 95	View Detailed 201 Met Target Met Target - Met Target	<u>6 Data</u>
Stude (Click group t All students High needs Econ. Disadvanta ELL and Former Students w/disab Amer. Ind. or Ala Asian	aged ELL bilities	rowing proficiency	gaps (Cumulative	Progress and Perfo	More progress 82 95 78 74	View Detailed 201 Met Target Met Target - Met Target Did Not Meet Target - - - - -	<u>6 Data</u>
Stude (Click group to All students High needs Econ. Disadvanta ELL and Former Students w/disab Amer. Ind. or Ala Asian Afr. Amer./Black	aged ELL bilities	rowing proficiency	gaps (Cumulative	Progress and Perfo	More progress 82 95 78 74 87	View Detailed 201 Met Target Met Target - Met Target Did Not Meet Target - - Met Target	<u>6 Data</u>
Stude (Click group to All students High needs Econ. Disadvanta ELL and Former Students w/disab Amer. Ind. or Ala Asian Afr. Amer./Black Hispanic/Latino	aged ELL bilities ska Nat.	rowing proficiency	gaps (Cumulative	Progress and Perfo	More progress 82 95 78 74	View Detailed 201 Met Target Met Target - Met Target Did Not Meet Target - - - - -	<u>6 Data</u>
Stude (Click group t c All students High needs Econ. Disadvanta ELL and Former Students w/disab Amer. Ind. or Ala Asian Afr. Amer./Black	ent Group to view subgroup data) aged ELL <u>bilities</u> ska Nat.	rowing proficiency	gaps (Cumulative	Progress and Perfo	More progress 82 95 78 74 87	View Detailed 201 Met Target Met Target - Met Target Did Not Meet Target - - Met Target	<u>6 Data</u>

International Center for Leadership in Education



NO secret sauce NO silver bullets NO magic formula NO special programs

If we can do this, ANYONE can!

Our FOUR transformation steps:

- 1. Empower a team
- 2. Focus on LITERACY for ALL
- 3. Implement with a plan, and with fidelity
- 4. Monitor like crazy

We will get to all of these throughout the book study.

Using Data Effectively

Last time we talked about the problems we had with beliefs about what the students could do, AND how the team (Restructuring Committee) came together to lead the improvement.

Step ONE: Empowering a Leadership Team



Restructuring Committee – our "think tank"

- Every department represented with a mix of teachers and administrators
- Balance of new teachers and veterans, new voices, and voices of experience
- Selection criteria: Trust, Communication Skills, Collaboration, Humor
- Go after people!!!

We looked at the data: Lesson learned the hard way

Let's figure out the test

The result of that:

The Great Shakespearean Fiasco



After the Shakespearean fiasco, the Restructuring Committee realized we could not outguess a test, and instead went back to the data

Review/Read pp. 21-22, Back to the Data:

- Review how Brockton developed the literacy focus, particularly the questions the Restructuring Committee used to develop the focus on literacy – what struck you most about the questions?
- What is/are the BEST data questions or advice you'd share with others that have helped you utilize data most effectively?

LET'S TALK...

The Power of a School Wide Initiative

Defining the Focus: What does LITERACY actually mean? What does it look like?

Let's think about LITERACY...

p. 31 "The Literacy Charts represented a significant intellectual change within the institution. They defined the school's academic expectations for student learning in specific measurable ways and gave Brockton a school wide focus for the first time. Certain reading, writing, speaking, and critical thinking skills - long viewed as the responsibility of a few departments - now were the responsibility of all teachers and departments, challenging the traditional segregation of content areas in the high school setting."

YOUR TURN: Let's think about LITERACY

Let's take FIVE minutes to review the visuals of the Literacy Charts on pages 27-29.

Have you defined a school wide focus – something that EVERY teacher and EVERY student understands is an academic priority for instruction in every class?

If yes, please share what you have developed?

If no, what would you like to see as your school's focus?

LET'S TALK...

BUT, please don't think that everyone was **HAPPY** about this literacy focus... The resistance was building!!!

Getting Buy-In

Let's take 5 minutes and read/ review page 32, particularly regarding the negativity. Then let's discuss:

- Your reaction to some of the faculty comments
- Your reaction to the "clever strategy" to minimize negative voices. Would you try it?

LET'S TALK...

The Key to Success: Adult Learning

Strategies for "We ALL Do It THIS Way"

When you have a chance, review the process we used (pages 95-98). And there are many sample Literacy Workshop scripts included for you review, adopt, even implement.

Literacy Workshop Strategy:

- Restructuring Committee determines topic based on data, our needs
- Restructuring Committee develops script, we all review and practice

Here's the general structure of the Literacy Workshop:

- Introduce topic/ Always use an Opener
- WHY are we doing this (provide some data/ research)
- Model the steps that teachers will then teach to the students
- Provide guided practice of the skill
- Independent practice of the skill
- > Opportunity for questions/Next steps
- Closer



LITERACY WORKSHOP: OPEN RESPONSE WRITING



WHAT IS IT? Students must read a passage, and then write a response to a question about that passage.

WHY START WITH THAT? Easily crosses all disciplines, is authentic, and is measurable.

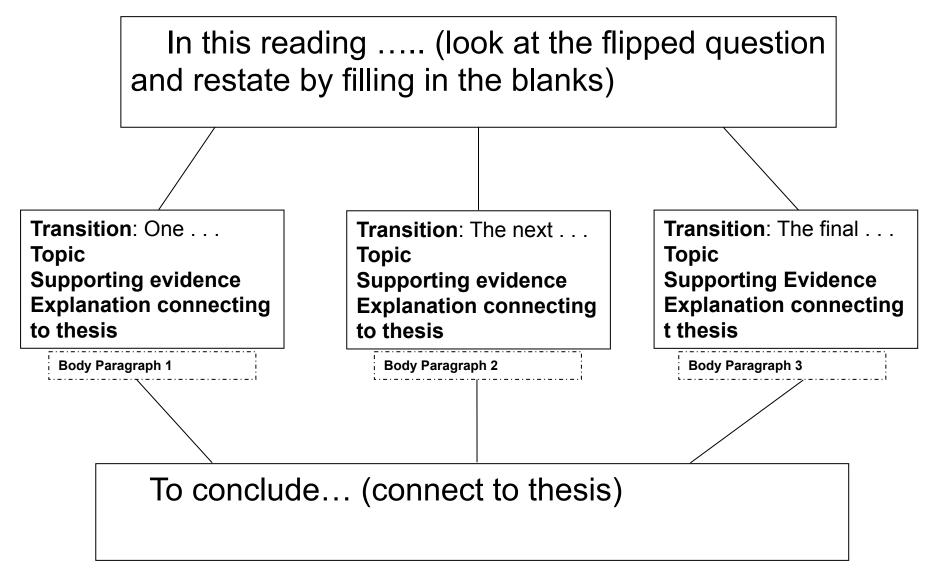
Students demonstrate writing skill AND understand the content.



OPEN RESPONSE WRITING STEPS

- 1. ACTIVELY READ QUESTION BY CIRCLING AND UNDERLINING KEY WORDS.
- 2. RESTATE QUESTION AS THESIS (LEAVING BLANKS).
- 3. ACTIVELY READ PASSAGE.
- 4. MAP OUT YOUR ANSWER.
- 5. WRITE YOUR RESPONSE CAREFULLY, USING YOUR MAP AS A GUIDE.
- 6. STRATEGICALLY REPEAT KEY WORDS FROM THESIS IN YOUR BODY AND IN YOUR END SENTENCE.
- 7. PARAGRAPH YOUR RESPONSE.
- 8. REREAD AND EDIT YOUR RESPONSE.

The student creates a map in order to organize the response:



Final Step: The Rubric

This rubric provides the students with the criteria upon which they will be assessed.

OPEN RESPONSE ASSESSMENT

WRITER'S NAME

DATE

WRITER'S NAME	DATE	
CONTENT	FORM	1
 8 Response contains a clear thand insightfully answers all of the question. Response provides relevant specific textual evidence. Explanations of evidence ar and accurate, and demonstrist superior understanding of the material. 	 Response contains sophisticated and effective use of transitions and strategic repetition indicating complete control of the material. Response is logically and effectively organized in its thesis, paragraphing, and sequencing of examples. Response contains clear sentence structure 	
 Response contains a clear thand adequately answers all pof the question. Response provides relevant general textual evidence. Explanations of evidence armostly clear and accurate, a demonstrate good understar of the material. 	uts of transitions and strategic repetition. • Response is organized in its thesis, paragraphing, and sequencing of examples. • Response contains clear sentence structure with no distracting errors.	LEGIBILITY 1 • Easy to read 0 • Difficult to read
 Response contains a thesis lonly partially answers the question. Response provides a mix of accurate and inaccurate text evidence. Explanations of evidence ar vague and/or demonstrate li understanding of the material 	 transitions and strategic repetition. Response demonstrates lapses in the organization of its thesis, paragraphing, and/or sequencing of examples. Response contains lapses in sentence structure that interfere with the clarity of thought. 	
 Response contains a thesis b only minimally answers the question. Response provides insuffici and/or largely inaccurate ter evidence. Explanations of evidence ar unclear and/or demonstrate minimal understanding of th material. 	of transitions and strategic repetition. Response reflects minimal organization of its thesis, paragraphing, and/or sequencing of examples. Response contains major errors in sentence structure. 	LENGTH 1 Sufficient 0 Insufficient
 Response is incorrect. Response contains insufficient evidence to show understant of the material. Response is off-topic and/or contains irrelevant content. Evaluated by: Self Peer		ING
Comments:	13-14 = Adv 11-12 = Prot	anced ficient ds Improvement

So then what...



Follow up the Interdisciplinary Training. Next step – HOW to bring this into the classroom Lessons developed Implemented according to a calendar



We didn't leave it to chance!



Everyone was trained to teach the targeted Literacy **Skill.** The implementation was according to a specific timeline. **NO EXCEPTIONS!!!**



Success by DESIGN, not by chance!

The Open Response calendar of implementation:

Nov 2-6: Social Science, Social Sci Biling. Nov 30-Dec 4: Wellness, JROTC **Dec 14-18: Science, Science Bilingual** Jan 11-15: Business, Tech, & Career Ed. Jan 25-29: Math, Math Bilingual Feb 22-26: Foreign Lang, Special Ed Mar. 7-11: **English, ESL, Guidance** Family & Cons. Sci, ProjGrads Mar 20-24: Apr 5-9: Music, Art

The key:

We infused literacy skills into EVERY area rather than doubling up on English and math classes. The content provides the context.

And with the Open **Response Writing Literacy Workshop** implementation, the resistance grew!

The Resistors: Meet Mr. Artist

We had begun the first school wide writing initiative in the hope of improving students' performance on the state assessment. Everyone has been trained; every teacher has an assigned time for implementing this. You (principal) have been told that Mr. Artist, one of the best art teachers in the school, has covered up the Literacy Objectives with student artwork, and mocked the writing assignment to his students. He is your AP art teacher, most of his students receive outstanding scores on the AP art exam, and he is well respected by his colleagues.

Let's talk about this kind of resistance

Let's talk about how you should handle this as an administrator (remember, there are no "right" answers!).

How about if you're a teacher and Mr. Artist is your colleague. Should you say/do anything?

Let's share...

Wrap Up/Next Steps

THANK YOU!!!

Next session: Tuesday, 12/6

Topics: *Monitoring the Literacy Initiative

*Dealing with Resistance *Sustaining the Initiative/ Staying the Course Pages 45-75

Prior to the session we will send out another message and provide some themes, questions, and issues to think about.

OPTIONAL

We will remain available for an additional optional thirty minutes for anyone that would like to ask additional questions or discuss any issues further.

To everyone else I say THANK YOU for participating!!!